

Remington Park Mixed Breed Race Meeting



March 9, 2007 through June 3, 2007





Office of the Oklahoma State Auditor and Inspector Jeff A. McMahan, CFE

OKLAHOMA HORSE RACING COMMISSION STATISTICAL REPORT OF OPERATIONS REMINGTON PARK – MIXED BREED RACE MEETING MARCH 9, 2007 THROUGH JUNE 3, 2007

This publication is printed and issued by the State Auditor and Inspector as authorized by 74 O.S. 2001, § 212 and 74 O.S. 2001, § 3105. Thirty copies have been prepared and distributed at a cost of \$56.70. Copies have been deposited with the Publications Clearinghouse of the Oklahoma Department of Libraries.



STATE OF OKLAHOMA OFFICE OF THE AUDITOR AND INSPECTOR

Jeff A. McMahan State Auditor and Inspector

July 24, 2007

TO THE MEMBERS OF THE OKLAHOMA HORSE RACING COMMISSION

Transmitted herewith is the Statistical Report of Operations for Remington Park – Mixed Breed Race Meeting, March 9, 2007 through June 3, 2007, which is the result of our monitoring and data accumulation.

We wish to take this opportunity to express our appreciation for the assistance and cooperation extended to our office during this time.

The Office of the State Auditor and Inspector is committed to serve the public interest by providing independent oversight by issuing reports that serve as a management tool to the state. Our goal is to ensure

McMAHAN, CFE

State Auditor and Inspector

OKLAHOMA HORSE RACING COMMISSION STATISTICAL REPORT OF OPERATIONS REMINGTON PARK – MIXED BREED RACE MEETING MARCH 9, 2007 THROUGH JUNE 3, 2007

TABLE OF CONTENTS

PAGE

INTRODUCTORY COMMENTSii
STATE AUDITOR AND INSPECTOR LETTER
DISTRIBUTION SUMMARY OF NET WAGERED
DISTRIBUTION SUMMARY OF NET WAGERED – LIVE DAYS
DISTRIBUTION SUMMARY OF NET WAGERED – SIMULCAST DAYS
DISTRIBUTION SUMMARY OF NET WAGERED – GUEST FACILITIES
NET WAGERED BY POOL
NET WAGERED BY BREED
NUMBER OF RACES BY BREED
OTHER STATISTICAL INFORMATION
PRIOR YEAR COMPARISON OF DISTRIBUTION SUMMARY OF NET WAGERED
PRIOR YEAR COMPARISON OF NET WAGERED BY POOL
PRIOR YEAR COMPARISON OF NET WAGERED BY BREED
PRIOR YEAR COMPARISON OF NUMBER OF RACES BY BREED
PRIOR YEAR COMPARISON OF OTHER STATISTICAL INFORMATION
ENDNOTES
APPENDIX

INTRODUCTORY COMMENTS

Statistical data and information contained herein are for presentation purposes only. Summations may differ due to rounding.

Statistical data compiled for this report is presented as a summary of wagers (handle), distribution of fees, commissions, and purses for each race meeting by association or fair. This compilation of statistical data does not purport to replace any association or independent auditor's end-of-meet conclusions.

Data contained in this report was compiled from the American Tote Company located at Remington Park.

Reference notes behind titles (See Note) indicate clarifying data in the Endnotes of this report.

A glossary of report terms, titles, and headings can be found in the Appendix.



STATE OF OKLAHOMA OFFICE OF THE AUDITOR AND INSPECTOR

Jeff A. McMahan State Auditor and Inspector

TO THE MEMBERS OF THE OKLAHOMA HORSE RACING COMMISSION

We compiled the information presented in this report from the statistical data obtained from the American Tote Company located at Remington Park for the Mixed Breed Race Meeting for March 9, 2007 through June 3, 2007.

We were not engaged to perform an audit in accordance with generally accepted auditing standards, the objective of which would be the expression of an opinion on specified elements or accounts. Accordingly, we do not express such an opinion. This report relates only to the procedures specified above and does not extend to any financial statements of the racetracks taken as a whole.

In planning and performing these procedures, we considered the internal control structure of the pari-mutuel departments; however, our procedures were substantially less in scope than the procedures we would have applied if we had been engaged to express an opinion on the internal controls. Accordingly, we do not express an opinion on their internal control structure.

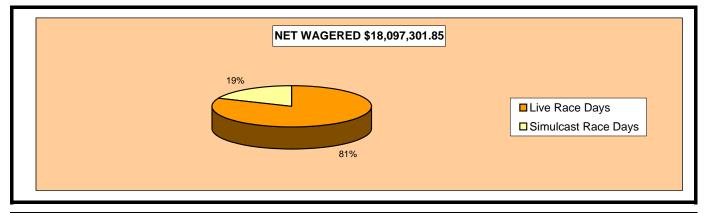
Sincerely,

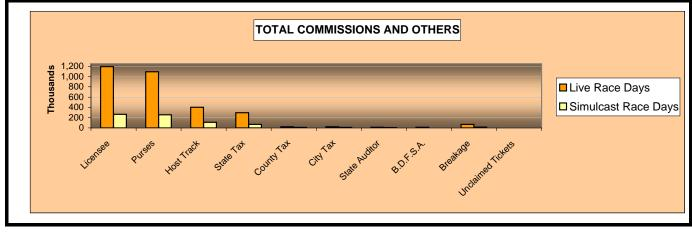
JEFF A. McMAHAN, CFE State Auditor and Inspector

July 24, 2007

OKLAHOMA HORSE RACING COMMISSION STATISTICAL REPORT OF OPERATIONS REMINGTON PARK - MIXED BREED RACE MEETING DISTRIBUTION SUMMARY OF NET WAGERED MARCH 9, 2007 THROUGH JUNE 3, 2007

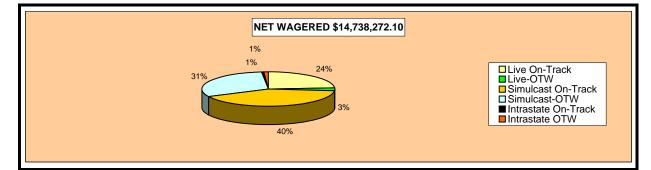
	Live Days	Simulcast Days	Total	Guest Facilities (See Note 1)	Grand Total
NET WAGERED	\$14,738,272.10	\$3,359,029.75	\$18,097,301.85	\$21,240,930.76	\$39,338,232.61
COMMISSIONS:					
Licensee	1,193,400.46	266,065.89	1,459,466.35	294,315.02	1,753,781.37
Purses	1,094,472.67	255,764.63	1,350,237.30	215,140.43	1,565,377.73
Host Track	402,961.51	108,436.64	511,398.15	0.00	511,398.15
State Tax	294,765.48	67,180.62	361,946.10	50,597.66	412,543.76
County Tax (See Note 4)	22,890.34	8,609.83	31,500.17	0.00	31,500.17
City Tax (See Note 4)	22,890.34	8,609.83	31,500.17	0.00	31,500.17
State Auditor	11,134.05	3,313.53	14,447.58	0.00	14,447.58
Breeding Development Fund					
Special Account (B.D.F.S.A.)	11,059.17	145.38	11,204.55	9,276.58	20,481.13
OTHERS:					
Breakage	68,336.20	14,461.02	82,797.22	0.00	82,797.22
Unclaimed Tickets (See Note 3)	0.00	0.00	0.00	0.00	0.00
TOTAL COMMISSIONS					
AND OTHERS:	3,121,910.21	732,587.37	3,854,497.58	\$569,329.69	\$4,423,827.27
NET PAID TO THE PUBLIC	\$11,616,361.89	\$2,626,442.38	\$14,242,804.27		

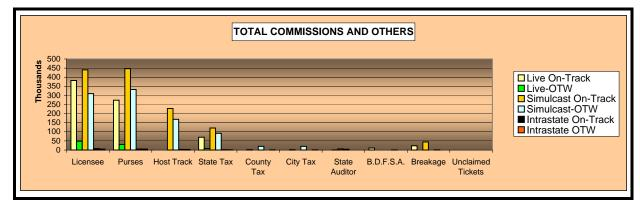




OKLAHOMA HORSE RACING COMMISSION STATISTICAL REPORT OF OPERATIONS REMINGTON PARK - MIXED BREED RACE MEETING DISTRIBUTION SUMMARY OF NET WAGERED-LIVE DAYS MARCH 9, 2007 THROUGH JUNE 3, 2007

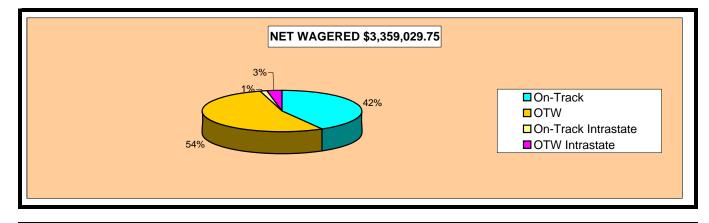
			Live D	avs			
	Live	e e	Simu		Intra	state	Grand
	On-Track	ΟΤΨ	On-Track	OTW	On-Track	OTW	Total
		-		-		-	
NET WAGERED	\$3,515,831.70	\$417,806.10	\$6,047,305.50	\$4,510,578.40	\$88,393.40	\$158,357.00	\$14,738,272.10
COMMISSIONS:							
Licensee	381,945.52	48,284.70	440,383.97	309,764.95	7,773.09	5,248.23	1,193,400.46
Purses	273,708.39	30,196.29	447,054.12	332,440.67	5,795.68	5,277.52	1,094,472.67
Host Track	0.00	0.00	227,994.66	168,529.42	3,535.74	2,901.69	402,961.51
State Tax	70,316.63	8,356.12	120,946.13	91,927.89	1,767.87	1,450.84	294,765.48
County Tax	0.00	1,880.13	0.00	20,297.60	0.00	712.61	22,890.34
City Tax	0.00	1,880.13	0.00	20,297.60	0.00	712.61	22,890.34
State Auditor	0.00	417.81	6,047.31	4,510.58	0.00	158.36	11,134.05
Breeding Development Fund							
Special Account (B.D.F.S.A.)	10,798.69	0.00	0.00	0.00	260.48	0.00	11,059.17
OTHERS:							
Breakage	23,313.12	0.00	44,196.69	0.00	826.39	0.00	68,336.20
Unclaimed Tickets	0.00	0.00	0.00	0.00	0.00	0.00	0.00
TOTAL COMMISSIONS							
AND OTHERS:	760,082.35	91,015.17	1,286,622.88	947,768.71	19,959.25	16,461.85	3,121,910.21
NET PAID TO THE PUBLIC	\$2,755,749.35	\$326,790.93	\$4,760,682.62	\$3,562,809.69	\$68,434.15	\$141,895.15	\$11,616,361.89

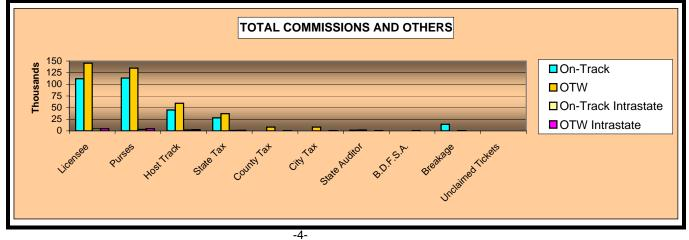




OKLAHOMA HORSE RACING COMMISSION STATISTICAL REPORT OF OPERATIONS REMINGTON PARK - MIXED BREED RACE MEETING DISTRIBUTION SUMMARY OF NET WAGERED-SIMULCAST DAYS MARCH 9, 2007 THROUGH JUNE 3, 2007

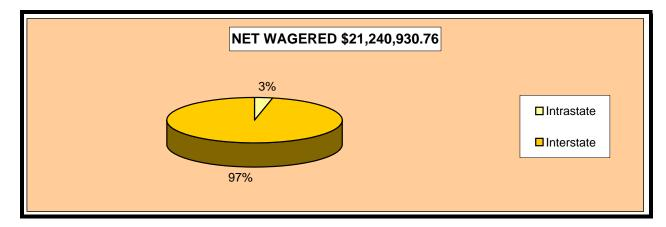
		Simulcas	st Days		
	Simulca		Intrasta	ate	Grand
	On-Track	OTW	On-Track	ΟΤΨ	Total
NET WAGERED	\$1,400,235.65	\$1,810,073.70	\$45,498.50	\$103,221.90	\$3,359,029.75
COMMISSIONS:					
Licensee	112,020.34	145,366.63	4,055.45	4,623.47	266,065.89
Purses	113,420.13	134,697.29	3,067.65	4,579.56	255,764.63
Host Track	44,848.12	59,274.73	1,819.94	2,493.85	108,436.64
State Tax	28,004.72	37,019.01	909.97	1,246.92	67,180.62
County Tax	0.00	8,145.33	0.00	464.50	8,609.83
City Tax	0.00	8,145.33	0.00	464.50	8,609.83
State Auditor	1,400.24	1,810.07	0.00	103.22	3,313.53
Breeding Development Fund	1				
Special Account (B.D.F.S.A.)	0.00	0.00	145.38	0.00	145.38
OTHERS:					
Breakage	14,016.38	0.00	444.64	0.00	14,461.02
Unclaimed Tickets	0.00	0.00	0.00	0.00	0.00
TOTAL COMMISSIONS					
AND OTHERS:	\$313,709.93	\$394,458.40	\$10,443.03	\$13,976.02	\$732,587.37
NET PAID TO THE PUBLIC	\$1,086,525.72	\$1,415,615.30	\$35,055.47	\$89,245.88	\$2,626,442.38

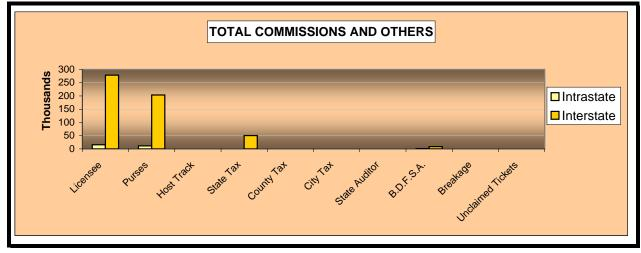




OKLAHOMA HORSE RACING COMMISSION STATISTICAL REPORT OF OPERATIONS REMINGTON PARK - MIXED BREED RACE MEETING DISTRIBUTION SUMMARY OF NET WAGERED-GUEST FACILITIES MARCH 9, 2007 THROUGH JUNE 3, 2007

		Grand
Intrastate	Interstate	Total
\$689,937.00	\$20,550,993.76	\$21,240,930.76
15,728.42	278,586.60	294,315.02
11,390.69	203,749.74	215,140.43
0.00	0.00	0.00
0.00	50,597.66	50,597.66
0.00	0.00	0.00
0.00	0.00	0.00
0.00	0.00	0.00
477.89	8,798.69	9,276.58
0.00	0.00	0.00
0.00	0.00	0.00
\$27 597 00	\$541 732 69	\$569,329.69
	(See N Intrastate \$689,937.00 15,728.42 11,390.69 0.00 0.00 0.00 0.00 0.00 0.00 477.89 0.00	\$689,937.00 \$20,550,993.76 15,728.42 278,586.60 11,390.69 203,749.74 0.00 0.00 0.00 50,597.66 0.00 0.00 0.00 0.00 0.00 0.00 0.00 0.00 0.00 0.00 0.00 0.00 0.00 0.00 0.00 0.00 0.00 0.00 0.00 0.00 0.00 0.00 0.00 0.00

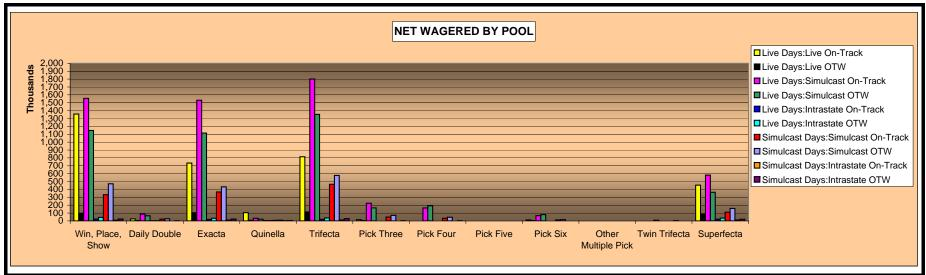




OKLAHOMA HORSE RACING COMMISSION STATISTICAL REPORT OF OPERATIONS REMINGTON PARK - MIXED BREED RACE MEETING NET WAGERED BY POOL MARCH 9, 2007 THROUGH JUNE 3, 2007

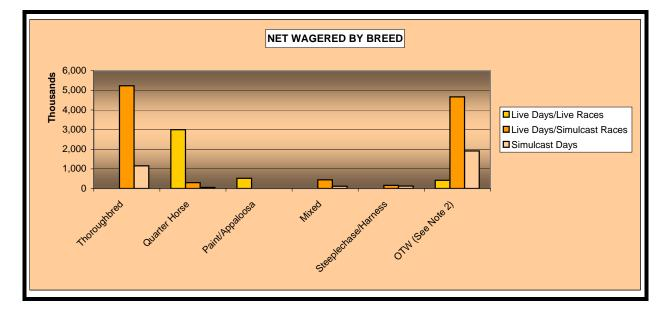
			Live	Days				Simulca	st Days				
	Live R	aces	Simulcas	t Races	Intrast	ate	Simulcas	st Races	Intras	state	Tot	al	Grand
	On-Track	OTW	On-Track	OTW	On-Track	OTW	On-Track	OTW	On-Track	OTW	On-Track	OTW	Total
Win, Place, Show	\$1,356,089	\$97,532	\$1,555,137	\$1,148,121	\$23,502	\$44,357	\$332,783	\$470,690	\$9,224	\$24,237	\$3,276,735	\$1,784,937	\$5,061,672
Daily Double	25,518	3,547	86,088	65,118	577	816	22,336	26,939	504	836	135,023	97,256	232,279
Exacta	734,427	103,505	1,532,480	1,114,416	19,641	33,944	367,552	432,462	11,007	22,989	2,665,107	1,707,316	4,372,423
Quinella	104,705	8,356	33,819	21,091	2,878	5,260	7,028	9,311	1,081	2,895	149,511	46,913	196,424
Trifecta	814,018	113,901	1,801,426	1,352,052	20,236	37,726	465,226	577,206	12,166	29,050	3,113,072	2,109,935	5,223,008
Pick Three	15,487	2,897	224,307	165,494	113	207	48,268	69,596	296	650	288,471	238,844	527,315
Pick Four	0	0	164,381	191,375	96	426	33,666	46,613	379	811	198,522	239,225	437,746
Pick Five	0	0	0	0	0	0	0	0	0	0	0	0	0
Pick Six	11,957	2,678	67,198	80,094	0	0	12,338	16,722	0	0	91,493	99,494	190,987
Other Multiple Pick	0	0	0	0	0	0	0	0	0	0	0	0	0
Twin Trifecta	0	0	401	8,859	0	0	183	2,270	0	0	584	11,129	11,713
Superfecta	453,631	85,391	582,069	363,958	21,350	35,621	110,855	158,265	10,842	21,754	1,178,747	664,989	1,843,736
NET WAGERED	\$3,515,832	\$417,806	\$6,047,306	\$4,510,578	\$88,393	\$158,357	\$1,400,236	\$1,810,074	\$45,499	\$103,222	\$11,097,265	\$7,000,037	\$18,097,302





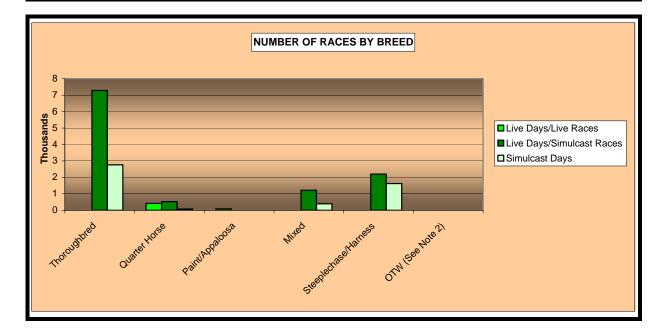
OKLAHOMA HORSE RACING COMMISSION STATISTICAL REPORT OF OPERATIONS REMINGTON PARK - MIXED BREED RACE MEETING NET WAGERED BY BREED MARCH 9, 2007 THROUGH JUNE 3, 2007

	Live Days Live Simulcast Races Races		Simulcast Days	Total Live Races	Total Simulcast Races	Grand Total
Thoroughbred	\$0	\$5,235,696	\$1,156,213	\$0	\$6,391,909	\$6,391,909
Quarter Horse	2,998,153	299,173	52,587	2,998,153	351,760	3,349,913
Paint/Appaloosa	517,679	0	0	517,679	0	517,679
Mixed	0	440,479	113,520	0	554,000	554,000
Steeplechase/Harness	0	160,350	123,414	0	283,765	283,765
OTW (See Note 2)	417,806	4,668,935	1,913,296	417,806	6,582,231	7,000,037
NET WAGERED	\$3,933,638	\$10,804,634	\$3,359,030	\$3,933,638	\$14,163,664	\$18,097,302



OKLAHOMA HORSE RACING COMMISSION STATISTICAL REPORT OF OPERATIONS REMINGTON PARK - MIXED BREED RACE MEETING NUMBER OF RACES BY BREED MARCH 9, 2007 THROUGH JUNE 3, 2007

		e Days		Total	Total	
	Live Races	Simulcast Races	Simulcast Days	Live Races	Simulcast Races	Grand Total
Thoroughbred	0	7,285	2,764	0	10,049	10,049
Quarter Horse	419	523	74	419	597	1,016
Paint/Appaloosa	81	0	0	81	0	81
Mixed	0	1,218	394	0	1,612	1,612
Steeplechase/Harness	0	2,196	1,622	0	3,818	3,818
OTW (See Note 2)	0	0	0	0	0	0
NET WAGERED	500	11,222	4,854	500	16,076	16,576

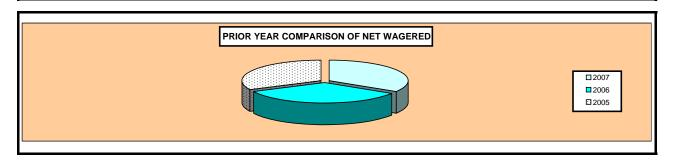


OKLAHOMA HORSE RACING COMMISSION STATISTICAL REPORT OF OPERATIONS REMINGTON PARK - MIXED BREED RACE MEETING OTHER STATISTICAL INFORMATION MARCH 9, 2007 THROUGH JUNE 3, 2007

	Live Days (See Note 5)	Simulcast Days (See Note 5)	Race Meeting Totals/Averages
Net Wagered	\$14,738,272	\$3,359,030	\$18,097,302
Attendance	280,275	86,252	366,527
Average Daily Attendance	5,606	2,331	4,213
Number of Race Days	50	37	87
Average Daily Handle	294,765.44	90,784.59	208,014.96
Average Daily Wagered Per Capita	52.59	38.94	49.38
LIVE RACES Average Wagered Per Race:			
Thoroughbred Quarter Horse Paint/Appaloosa Mixed	0.00 7,155.50 6,391.10 0.00	0.00 0.00 0.00 0.00	0.00 7,155.50 6,391.10 0.00
Steeplechase/Harness OTW	0.00 0.00 835.61	0.00 0.00 0.00	0.00 0.00 835.61
Average Races Per Day Thoroughbred Quarter Horse Paint/Appaloosa Mixed Steeplechase/Harness OTW	0.00 8.38 1.62 0.00 0.00 10.00	0.00 0.00 0.00 0.00 0.00 0.00	0.00 8.38 1.62 0.00 0.00 10.00
SIMULCAST RACES Average Wagered Per Race: Thoroughbred	718.70	418.31	636.07
Quarter Horse Paint/Appaloosa Mixed Steeplechase/Harness	572.03 0.00 361.64 73.02	710.63 0.00 288.12 76.09	589.21 0.00 343.67 74.32
OTW Average Races Per Day	416.05	394.17	409.44
Thoroughbred Quarter Horse Paint/Appaloosa Mixed Steeplechase/Harness OTW	145.70 10.46 0.00 24.36 43.92 224.44	74.70 2.00 0.00 10.65 43.84 131.19	115.51 6.86 0.00 18.53 43.89 184.78
Federal Income Tax Withheld	\$32,677.00	\$4,556.00	\$37,233.00
State Income Tax Withheld	\$7,679.00	\$1,029.00	\$8,708.00

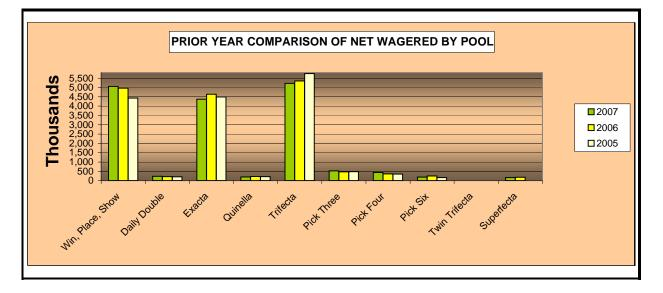
OKLAHOMA HORSE RACING COMMISSION STATISTICAL REPORT OF OPERATIONS REMINGTON PARK - MIXED BREED RACE MEETING PRIOR YEAR COMPARISON - DISTRIBUTION SUMMARY OF NET WAGERED MARCH 9, 2007 THROUGH JUNE 3, 2007

				2006 to 2007		2005 to 2006	
	2007	2006	2005	Increase	%	increase	%
				(Decrease)	Change	(Decrease)	Change
NET WAGERED	\$18,097,301.85	\$18,142,575.00	\$17,267,350.80	(\$45,273.15)	0%	\$875,224.20	5%
COMMISSIONS:							
Licensee	1,753,781.37	1,798,795.56	1,567,771.26	(45,014.19)	-3%	231,024.30	15%
Purses	1,565,377.73	1,582,195.51	1,413,160.61	(16,817.78)	-1%	169,034.90	12%
Host Track	511,398.15	500,460.76	508,076.29	10,937.39	2%	(7,615.53)	-1%
State Tax	412,543.76	416,900.69	375,847.82	(4,356.93)	-1%	41,052.87	11%
County Tax (See Note 4)	31,500.17	28,634.58	27,099.04	2,865.59	10%	1,535.54	6%
City Tax (See Note 4)	31,500.17	28,634.58	27,099.04	2,865.59	10%	1,535.54	6%
State Auditor	14,447.58	14,431.16	14,731.29	16.42	0%	(300.13)	-2%
Breeding Development Fund							
Special Account	20,481.13	21,185.85	13,194.77	(704.72)	-3%	7,991.08	61%
OTHERS:							
Breakage	82,797.22	81,453.36	76,412.25	1,343.86	2%	5,041.11	7%
Unclaimed Tickets	0.00	0.00	0.00	0.00	0%	0.00	0%
TOTAL COMMISSIONS AND							
OTHERS	4,423,827.27	4,472,692.05	4,023,392.38	(48,864.78)	-1.09%	449,299.67	11%
TOTAL COMMISSIONS RECEIVED FROM GUEST							
FACILITIES	569,329.69	612,796.83	325,923.41	(43,467.14)	-7.09%	286,873.42	88%
NET PAID TO THE PUBLIC	\$18,666,631.54	\$18,755,371.83	\$17,593,274.21	(\$88,740.29)	-0.47%	\$1,162,097.62	7%



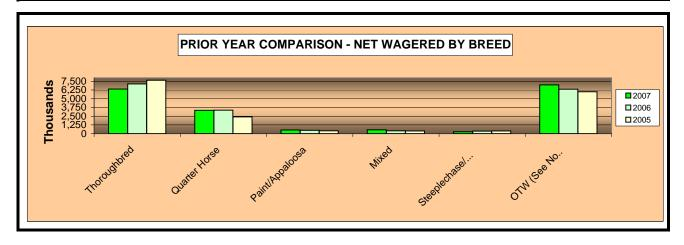
OKLAHOMA HORSE RACING COMMISSION STATISTICAL REPORT OF OPERATIONS REMINGTON PARK - MIXED BREED RACE MEETING PRIOR YEAR COMPARISON - NET WAGERED BY POOL MARCH 9, 2007 THROUGH JUNE 3, 2007

	2007	2006	2005	2006 to 2007 Increase (Decrease)	% Change	2005 to 2006 increase (Decrease)	% Change
Win, Place, Show	\$5,061,672	\$4,964,214	\$4,430,785	\$97,458	2%	\$533,429	12%
Daily Double	232,279	210,794	207,395	21,485	10%	3,399	2%
Exacta	4,372,423	4,640,955	4,492,547	(268,532)	-6%	148,408	3%
Quinella	196,424	219,580	217,218	(23,156)	-11%	2,362	1%
Trifecta	5,223,008	5,350,398	5,749,707	(127,390)	-2%	(399,309)	-7%
Pick Three	527,315	472,496	483,406	54,819	12%	(10,910)	-2%
Pick Four	437,746	362,469	353,949	75,278	21%	8,520	2%
Pick Five	0	0	0	0	0%	0	0%
Pick Six	190,987	249,067	164,791	(58,080)	-23%	84,276	51%
Other Multiple Pick	0	0	0	0	0%	0	0%
Twin Trifecta	11,713	3,234	3,078	8,479	262%	156	5%
Superfecta	1,843,736	1,669,370	1,164,475	174,366	10%	504,895	43%
NET WAGERED	\$18,097,302	\$18,142,576	\$17,267,350	(\$45,274)	0%	\$875,226	5%




OKLAHOMA HORSE RACING COMMISSION STATISTICAL REPORT OF OPERATIONS REMINGTON PARK - MIXED BREED RACE MEETING PRIOR YEAR COMPARISON - NET WAGERED BY BREED MARCH 9, 2007 THROUGH JUNE 3, 2007

	2007	2006	2005	2006 to 2007 Increase (Decrease)	% Change	2005 to 2006 increase (Decrease)	% Change
Thoroughbred	\$6,391,909	\$7,139,594	\$7,656,116	(\$747,685)	-10%	(\$516,522)	-7%
Quarter Horse	3,349,913	3,367,270	2,409,524	(17,358)	-1%	957,746	40%
Paint/Appaloosa	517,679	482,040	423,223	35,639	7%	58,817	14%
Mixed	554,000	416,722	384,779	137,278	33%	31,943	8%
Steeplechase/Harness	283,765	373,709	387,602	(89,944)	-24%	(13,893)	-4%
OTW (See Note 2)	7,000,037	6,363,240	6,006,107	636,797	10%	357,133	6%
NET WAGERED	\$18,097,302	\$18,142,575	\$17,267,351	(\$45,273)	0%	\$875,224	5%



OKLAHOMA HORSE RACING COMMISSION STATISTICAL REPORT OF OPERATIONS REMINGTON PARK - MIXED BREED RACE MEETING PRIOR YEAR COMPARISON - NUMBER OF RACES BY BREED MARCH 9, 2007 THROUGH JUNE 3, 2007

	2007	2006	2005	2006 to 2007 Increase (Decrease)	% Change	2005 to 2006 increase (Decrease)	% Change
Thoroughbred	10,049	10,683	9,019	(634)	-6%	1,664	18%
Quarter Horse	1,016	970	784	46	5%	186	24%
Paint/Appaloosa	81	73	58	8	11%	15	26%
Mixed	1,612	1,608	1,056	4	0%	552	52%
Steeplechase/Harness	3,818	4,884	3,758	(1,066)	-22%	1,126	30%
OTW (See Note 2)	0	0	0	0	0%	0	0%
NET WAGERED	16,576	18,218	14,675	(1,642)	-9%	3,543	24%



OKLAHOMA HORSE RACING COMMISSION STATISTICAL REPORT OF OPERATIONS REMINGTON PARK - MIXED BREED RACE MEETING PRIOR YEAR COMPARISON - STATISTICAL INFORMATION MARCH 9, 2007 THROUGH JUNE 3, 2007

				2006 to 2007		2005 to 2006	
	2007	2006	2005	Increase	%	increase	%
				(Decrease)	Change	(Decrease)	Change
Net Wagered	\$18,097,301.85	\$18,142,575.00	\$18,142,575.00	(\$45,273.15)	-0.25%	\$0.00	0.00%
Attendance	366,527.00	369,231.00	68,931.00	(2,704.00)	-0.73%	300,300.00	435.65%
Average Daily Attendance	4,212.95	4,244.03	872.54	(31.08)	-0.73%	3,371.49	386.40%
Number of Race Days	87.00	87.00	79.00	0.00	0.00%	8.00	10.13%
Number of Live Days	50.00	50.00	32.00	0.00	0.00%	18.00	56.25%
Average Daily Handle	\$208,014.96	\$208,535.34	\$218,574.06	(\$520.38)	-0.25%	(\$10,038.72)	-4.59%
Average Daily Wagered Per Capita	\$49.38	\$49.14	\$250.50	\$0.24	0.49%	(\$201.37)	-80.38%
LIVE RACES Average Wagered Per Race:							
Thoroughbred	0.00	0.00	0.00	0.00	0.00%	0.00	0.00%
Quarter Horse	7,155.50	7,341.40	7,717.76	(185.91)	-2.53%	(376.35)	-4.88%
Paint/Appaloosa Mixed	6,391.10 0.00	6,603.29 0.00	7,296.95 0.00	(212.19) 0.00	-3.21% 0.00%	(693.66) 0.00	<mark>-9.51%</mark> 0.00%
Steeplechase/Harness	0.00	0.00	0.00	0.00	0.00%	0.00	0.00%
OTW	835.61	744.81	792.21	90.80	12.19%	(47.40)	-5.98%
Average Races Per Day							
Thoroughbred	0.00	0.00	0.00	0.00	0.00%	0.00	0.00%
Quarter Horse	8.38 1.62	8.56	8.41 0.00	(0.18)	-2.10% 0.00%	0.15 1.46	1.83% 100.00%
Paint/Appaloosa Mixed	0.00	1.46 0.00	1.81	0.16 0.00	0.00%	(1.81)	-100.00%
Steeplechase/Harness	0.00	0.00	0.00	0.00	0.00%	0.00	0.00%
OTW	10.00	10.02	10.22	(0.02)	-0.20%	(0.20)	-1.94%
SIMULCAST RACES Average Wagered Per Race:							
Thoroughbred	636.07	668.31	848.89	(32.24)	-4.82%	(180.57)	-21.27%
Quarter Horse	589.21	415.41	647.47	173.81	41.84%	(232.07)	-35.84%
Paint/Appaloosa	0.00	0.00	0.00	0.00	0.00%	0.00	0.00%
Mixed	343.67	259.16	364.37	84.52	32.61%	(105.22)	-28.88%
Steeplechase/Harness OTW	74.32	76.52	103.14	(2.19)	-2.87%	(26.62)	-25.81%
0100	409.44	338.10	400.55	71.35	21.10%	(62.45)	-15.59%
Average Races Per Day				(m. c)			
Thoroughbred	115.51	122.79	114.16	(7.29)	-5.93%	8.63	7.56%
Quarter Horse Paint/Appaloosa	6.86 0.00	6.23 0.00	6.52 0.00	0.63 0.00	10.15% 0.00%	(0.29) 0.00	-4.43% 0.00%
Mixed	18.53	18.48	13.37	0.00	0.00%	5.12	38.27%
Steeplechase/Harness	43.89	56.14	47.57	(12.25)	-21.83%	8.57	18.01%
OTW	184.78	203.64	181.62	(18.86)	-9.26%	22.02	12.13%
Federal Income Tax Withheld	\$37,233.00	\$51,995.00	\$79,650.00	(\$14,762.00)	-28.39%	(\$27,655.00)	-34.72%
State Income Tax Withheld	\$8,708.00	\$8,307.00	\$12,732.00	\$401.00	4.83%	(\$4,425.00)	-34.75%

ENDNOTES

NOTE 1

Handle for guest facilities are not considered a part of the total net wagered. Intrastate guest commissions are also reported as a Host payment from another in-state racing facility.

Note **2**

Wagers and number of races placed at OTW sites are not available by breed at this time.

NOTE 3

2007 unclaimed tickets will be reported in the year-end report for all tracks.

NOTE 4

City and County tax amounts represent both live and simulcast races.

NOTE 5

Race day number totals, net wagered and attendance is a compilation of on-track and OTW amounts. Therefore, care must be taken when interpreting and analyzing averages.

APPALOOSA HORSE RACING The form of horse racing in which each participating horse is an Appaloosa registered with the Appaloosa Horse Club or any successor organization and mounted by a Jockey.

ARABIAN HORSE RACING The form of horse racing in which each participating horse is an Arabian registered with the Arabian Horse Club Registry of America and approved by the Arabian Horse Racing Association of America or any successor organization, mounted by a Jockey, and engaged in races on the flat over a distance of not less then one-quarter (1/4) mile or more than four (4) miles.

ATTENDANCE Attendance at licensed Oklahoma wagering sites as reported by individual associations or fairs.

BREEDING DEVELOPMENT FUND SPECIAL ACCOUNT (B.D.F.S.A.) All monies received by the Commission for deposit in the fund as revenue received from commissions on exotic wagering as determined by Oklahoma Statutes.

BREAKAGE The odd cents by which the amount payable on each dollar wagered exceeds a multiple of ten cents.

COMMISSIONS Takeout or monies withheld from pari-mutuel wagering as prescribed by Oklahoma Statutes.

EXOTIC POOLS Means the total wagers under the pari-mutuel system on the finishing position of two or more horses on one race or on the finishing position on one or more horses for two or more races.

GUEST FACILITY An association authorized by the Commission to offer, sell, cash, redeem, or exchange pari-mutuel tickets on races being run at a host association.

HOST TRACK An association conducting a licensed pari-mutuel meeting from which authorized contests or entire performances are simulcast.

INTERSTATE Refers to between states, i.e. Wagering conducted by a betting system outside the State of Oklahoma on the results of one or more races running at an Oklahoma host association.

INTRASTATE Refers to within the State, i.e. the exchange of live racing programs between any Oklahoma racing associations for the purpose of wagering.

LICENSEE A pari-mutuel organization granted a license by the Oklahoma Horse Racing Commission to conduct pari-mutuel racing.

LOCAL TAX (CITY/COUNTY) Additional takeout designated for distribution to local municipalities. Local municipalities receive a distribution of total monies wagered at an off-track wagering facility as designated by law.

NET PAID TO PUBLIC Winnings from pari-mutuel wagers returned to the public.

NET WAGERED The Net Wagered column includes all common pool wagering accepted by Oklahoma organizational licenses on live and simulcast races.

OFF-TRACK WAGERING (OTW) Any organization licensee shall file with the Oklahoma Horse Racing Commission its plan to conduct pari-mutuel wagering at a facility or facilities located outside the organization licensee's racing enclosure.

OKLAHOMA BRED PROGRAM An accredited Oklahoma-Bred horse shall mean an Arabian, Appaloosa, Quarter, Paint, Pinto, Thoroughbred, and any other breed not otherwise specified in the Act, and which meets certain requirements.

ON-TRACK Refers to activity at the host track facility.

PAINT HORSE RACING The form of horse racing in which each participating horse is a Paint horse registered with the American Paint Horse Association or any successor organization and mounted by a Jockey.

PARI-MUTUEL A form of wagering on the outcome of horse races whereby wagers are placed into wagering pools; win, place, show, or other pools designating the finishing position of two or more horses in a race or races. When the outcome of the race or races has been declared official, wagers comprising each pool are distributed as winnings less the amounts retained as takeout: licensee, purses, host, etc.

PARI-MUTUEL SYSTEM OF WAGERING A form of wagering on the outcome of horse races in which those who wager purchase tickets of various denominations on a horse or horses.

PARI-MUTUEL TAX Tax portion of monies wagered retained by the State of Oklahoma from parimutuel wagering.

PER CAPITA Per capita, total wagers divided by total attendance.

PINTO HORSE RACING The form of horse racing in which each participating horse is a Pinto horse registered with the Pinto Horse Association of American, Inc., or any successor organization and mounted by a Jockey.

PURSES Portion of the takeout retained by horsemen from pari-mutuel wagering as determined by Oklahoma Statutes.

QUARTER HORSE RACING The form of horse racing in which each participating horse is a Quarter Horse registered with the American Quarter Horse Association or any successor organization, mounted by a Jockey, and engaged in a race on the flat.

RACE DAY A day during which horse races are conducted.

RACE MEETING The entire period of time not to exceed twenty (20) calendar days separating any race days for which an organization license has been granted to a person by the Commission to hold horse racing where a pari-mutuel system of wagering is conducted.

SIMULCAST Means audio-visual transmission of a race meeting to off-track betting systems for the purpose of accepting wagers on the results of horse racing events. May include the transmission of pari-mutuel wagering odds, amounts wagered and the payoffs of such events, and other horse racing programming relating to the racehorses or participants.

SIMULCAST DAYS Days when the organization licensee is not conducting live racing, the licensee may accept wagers on the results of not more than six out-of-state full racing programs.

STATE AUDITOR FEE The State Auditor and Inspector receives one-tenth of one percent (1/10th of 1%) of total monies wagered at the racing enclosure on out-of-state simulcast races as well as OTW facilities on all races.

THOROUGHBRED HORSE RACING The form of horse racing in which each participating horse is a Thoroughbred horse registered with The Jockey Club or any successor organization, mounted by a Jockey, and engaged in races on the flat.

UNCLAIMED TICKETS Tickets must be cashed within sixty (60) days after their purchase. Any unclaimed proceeds will be deposited into the Oklahoma Breeding Development Fund Special Account on a calendar quarterly basis.

WIN, PLACE, SHOW (WPS) The total wagers under the pari-mutuel system on any horse in a particular race to finish first, second, or third.



Office of the State Auditor and Inspector 2300 N. Lincoln Boulevard, Room 100 Oklahoma City, OK 73105-4896

www.sai.state.ok.us